Chimera S&P Germany UCITS ETF - Income

Chimera S&P Gellocation

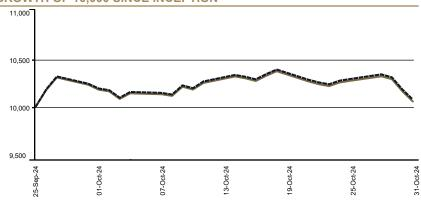
OCTOBER 2024 FACT SHEET
This is a marketing communication

Lenate

FUND OVERVIEW

The Chimera S&P Germany UCITS ETF – Income (GRMNY) is an exchange-traded fund that seeks to provide investment returns, before fees and other costs, that closely correspond to the performance of the S&P Germany BMI Liquid 35/20 Capped Index. The fund allows a single access point to Germany equity markets. The dividends received by the fund will be distributed semi-annually when available.

GROWTH OF 10,000 SINCE INCEPTION



— Fund ----- Benchmark

PERFORMANCE

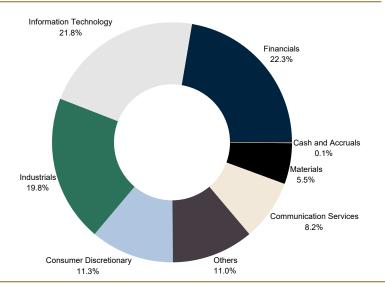
	1 Month	3 Month	YTD	1 Year	3 Year	5 Year	Since Inception*
ETF	-1.70%	N/A	N/A	N/A	N/A	N/A	0.48%
Benchmark	-1.62%	3.38%	12.35%	27.23%	8.50%	21.97%	0.68%

Performance quoted represents past performance, which is no guarantee of future results. Performance returns for periods of less than one year are not annualized and have been calculated based on changes in the net asset value of the fund rather than the last quoted price. Performance return reflects price movements (capital gains or losses) of the underlying securities.

* These returns, for both the fund and the index, are calculated from inception of the fund on 25th September 2024.

Important Information: The value of your investment and any income from it will vary and your initial investment amount cannot be guaranteed. ETFs trade on exchanges like stocks and are bought and sold at market prices which may be different to the net asset values of the ETFs.

SECTOR ALLOCATION






KEY FACTS

KLITACIS	
Asset Class	Equity
Fund Base Currency	EUR
Share Class Currency	AED
Inception Date	25th September 2024
Benchmark	S&P Germany BMI Liquid 35/20 Capped Index
ISIN	IE000EK4H397
Total Expense Ratio	1.00%
Dividend Treatment	Distributing
Domicile	Ireland
Methodology	Replicating
Product Structure	Physical
Rebalance Frequency	Quarterly
Management Company	Fundrock Management Co
Investment Manager	Lunate Capital Limited
NAV (AED)	3.602
AUM (AED mln)	12.61
Shares Outstanding	3,500,000
Number Of Holdings	30
ETF's Distribution Yield	N/A
Benchmark Ticker	SPDELCEP
Туре	UCITS
Total Market Cap (EUR bn)	1,505.8
P/E	37.59x
P/B	2.99x
ROE	10.6%

Exchange	Abu Dhabi Securities Exchange				
Ticker	GRMNY				
Bloomberg Ticker	GRMNY				
Reuters RIC	GRMNY.AD				
CUSIP	G21026276				
Trading Currency	AED				
Trading Hours	10am - 3pm GST				
Settlement	T + 2				

T		D	4	Λ	ш	\cap	ח ו	INI	GS
	U		- 1	v	ш	U	ᆫ	ш	GG

SAP SE	18.55%
Siemens AG	11.35%
Allianz SE	9.59%
Deutsche Telekom AG	8.22%
Muenchener Rueckversicherungs-Gesellschaft in Muenchen AG	5.32%
Mercedes-Benz Group AG	3.63%
Deutsche Boerse AG	3.41%
BASF SE	3.37%
Infineon Technologies AG	3.21%
Adidas AG	3.07%







+971 2 885 6666



Chimera S&P Germany UCITS ETF - Income OCTOBER 2024 FACT SHEET This is a marketing communication

Lenate

GLOSSARY

Total Expense Ratio (TER): A measure of the total costs associated with managing and operating the fund. The TER consists primarily of the management fee (which covers costs for maintaining the fund such as trustee, custodial, and accounting fees) plus other operating expenses. It is expressed as a percentage of the fund's total net asset value.

ETF's Distribution Yield: The Distribution Yield is calculated by taking the sum of distributions made during the trailing 12 months divided by the most recent month-end Net Asset Value (NAV). Please note that this yield does not necessarily reflect the yield that an investor will receive, and distributions may vary from time to time

Product structure: Indicates whether the fund buys the actual underlying securities in the index (i.e. Physical) or whether the fund gains exposure to those securities by buying derivatives, such as swaps (known as 'synthetic').

Methodology: Indicates whether the product is holding all index securities in the same weight as the index (replicating) or whether an optimised subset of index securities is used (optimised/sampled) in order to efficiently track index performance.

Market capitalisation: The aggregate value of a stock calculated by multiplying the number of shares outstanding by the current price. For the fund, this is the sum of the market capitalisation of each stock held by the fund

Weighted average market cap: The weighted average market capitalisation of all stocks held by the fund.

Price earnings ratio (P/E): The share price of a stock divided by its earnings per share (EPS) over the past year. For the fund, this is the weighted average P/E ratio of all stocks held in the fund. Stocks with negative P/E ratios are excluded from the calculation.

Price book ratio (P/B): The share price of a stock divided by its book value per share. For the fund, this is the weighted average P/B ratio of all stocks held in the fund.

Return on equity: This is the amount of net income of a company expressed as a percentage of shareholders' equity. It reveals how much profit a company generates with the money shareholders have invested. For the fund, this is the weighted average return on equity of all stocks held in the fund. Stocks with a negative return on equity are excluded from the calculation.

Earnings growth rate: A measure of growth in a company's net income over a specific period of time. For the fund, this is the weighted average growth rate of all stocks held in the fund. Stocks with a negative growth rate are excluded from the calculation.

DISCLAIMER

Chimera S&P Germany UCITS ETF - Income ("GRMNY") is an Exchange Traded Fund ("ETF"), developed solely for Lunate Capital Limited (together with its affiliates "Lunate") is a sub-fund of Chimera UCITS ICAV (the "ICAV"), an investment company organized under the laws of Ireland as an open-ended Irish collective asset-management. The ICAV is governed by the European Communities (Undertakings for Collective Investment in Transferable Securities Regulations Capital Augustifies as a UCITS. Investors should carefully consider the investment objectives and risks as well as charges and expenses related to GRMNY before investing. Investors should be aware of the following risks before making an investment in GRMNY that GRMNY may be affected by: (i) Equity Risk - Shares of companies are generally considered high risk investments and may result in fluctuations in the value of GRMNY due to external factors; (ii) Counterparty Risk: GRMNY is subject to the risk that third parties with which GRMNY may transact may go bankrupt or fail to pay money due to GRMNY or return property belonging to GRMNY; (iii) Tracking Error Risk: GRMNY is performance may not exactly track its benchmark index. This can result from market fluctuations, changes in the composition of the benchmark index, transaction costs, the costs of making changes to GRMNY's portfolio and other fund expenses; and (iv) Single Country Risk: Where a fund invests primarily in securities in a single country or a small number of countries, it may be subject to a greater level of risk and above average volatility, as compared to investing in a broader range of securities covering multiple countries. The ICAV's prospectus, annual and semi-annual reports, and the key investor information documents ("KIID") are available in English. Please refer to the prospectus of the ICAV and to the KIID before making any final investment decisions.

This document is for informational purposes only. Any unauthorized use is strictly prohibited. It is educational in nature and is not, nor is it intended to be, a recommendation or advice for any specific investment product, strategy, ETF, or other purpose. Nor is this document an offer to sell or a solicitation of an offer to buy any securities, product, or service. Any examples herein are for illustrative purposes only. Prior to making any investment or financial decisions, an investor should see individualized advice from an authorized professional.

The performance quoted is past performance and is not a guarantee of future results. Investment return and principal value will fluctuate, so that an investor's units in the ETF, when sold or redeemed, may be worth more or less than the original cost. Current performance may be higher or lower than that quoted. ETFs have fees that reduce their performance, indexes do not. Investors cannot invest directly in an index. The index performance and results are unmanaged and do not reflect the deduction of any fees or expenses applicable for ETF. The index performance reflects all items of income, gain and loss and the reinvestment of dividends and other income. The price of the investments may go up or down and the investor may not get back the amount invested. Your income is not fixed and may fluctuate. ETF returns do not reflect the brokerage fees or the bid/ask spread that investors pay to buy and sell ETF securities on the Abu Dhabi Securities Exchange ("ADX").

Chimera S&P Germany UCITS ETF - Income is managed by Lunate Capital Limited (together with its affiliates "Lunate") with the objective to track the S&P Germany BMI Liquid 35/20 Capped Index, an unmanaged index provided by of S&P Dow Jones Indices LLC ("SPDJI"). This document may not be distributed without written authorization from Lunate.

Where GRMNY is marketed in the EU, the manager of the ICAV may terminate the arrangements for marketing under the denotification process in the new Cross-Border Distribution Directive (Directive EU) 2019/1160.

No representation, warranty, or condition, express or implied, is made by or on behalf of Lunate or GRMNY (or any affiliates) as to the accuracy or completeness of any information herein. Lunate and GRMNY (and their affiliates) are not responsible, nor do they accept any liability, for any inaccuracies in or omissions related to this document or liability for any loss or damage howsoever caused arising directly indirectly from the use or misuse of this information, services and materials. All such information, services and materials are provided "as is" and "as available" without warranty of any kind.

S&P Germany BMI Liquid 35/20 Capped Index is the exclusive property of S&P Opco, LLC, a subsidiary of SPDJI and/or its affiliates. Lunate has contracted with SPDJI to calculate and maintain the Index. Redistribution, reproduction and/or photocopying in whole or in part are prohibited without written permission of SPDJI. All rights reserved.

S&P(R) is a registered trademark of Standard & Poor's Financial Services LLC and Dow Jones(R) is a registered trademark of Dow Jones Trademark Holdings LLC. Neither SPDJI, its affiliates nor their third-party licensors make any representation or warranty, express or implied, as to the ability of any index to accurately represent the asset class or market sector that it purports to represent, nor shall they have any liability for any errors, omissions, or interruptions of any index or the data included therein. For more information on any SPDJI's or its affiliate's indices or its custom calculation services, please visit www.spdji.com.







